



OLB Bank 1st quarter 2022

May, 2022

Highlights of Q1 2022 performance



Costs	First time full benefit of cost savings reduced cost-income ratio to below 45%
Profitability	Sustainable double digit profitability of over 13% RoE achieved through continued focus on cost discipline and sustainable growth
Growth	Firm increase of the established customer business as well as expansion of (new) growth areas
Capital	Solid capital position due to active balance sheet management and strong capital generation
Risk	Despite the current macro-economic environment, risk provisions maintained at a moderate and cautious level

Important P&L figures of the first quarter 2022 [EURm]



99.6

Net interest income

30.5

Net commission income

133.2

Operating income

-59.3

Operating expenses

59.4



Profit before tax 40.4

Profit after tax

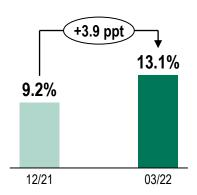
Comments

- Net interest income (NII) and net commission income (NCI) equally contributed to the increase
- Operating income increased to EUR 133.2 million thanks to a solid increase of the established customer business as well as an expansion of (new) growth areas
- Operating expenses significantly decreased to EUR 59.3 million showing now positive effects of the transformation process
- First quarter profit after tax reached EUR 40.4 million

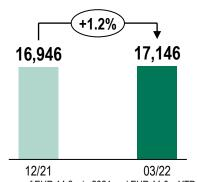
Positive development in all key figures



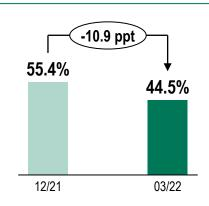
Return on Equity (RoE) after tax



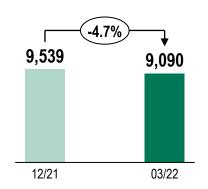
Loan Volume (EURm)



Cost income ratio excl. regulatory charges (1)



Risk weighted assets (RWA) (EURm)



Comments

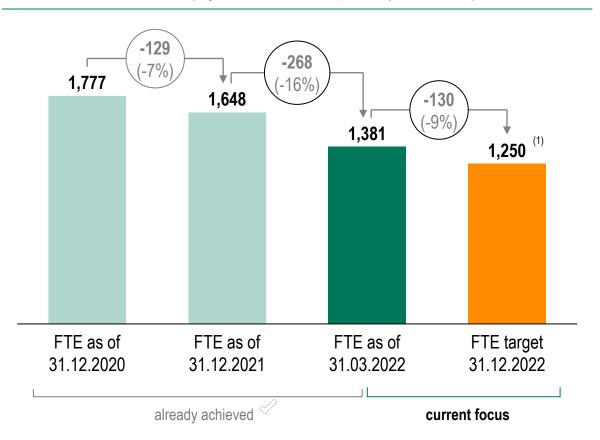
- Return on equity (ROE) after tax increased by 3.9 ppt to 13.1%
- First time full benefit of cost savings leading to reduced cost-income ratio (excluding regulatory changes) of 44.5%
- Against the background of the volatile Russia/Ukraine situation, OLB's loan book grew cautiously, leading to a total loan volume increase of 1.2% to EUR 17,146 million compared to year end 2021
- OLB's risk-weighted assets (RWA) decreased from EUR 9.5 billion at the end of last year to EUR 9.1 billion at the end of the first quarter 2022, mainly caused by the introduction of F-IRBA in the Corporates & Diversified Lending segment.

Regulatory charges of EUR 14.6m in 2021 and EUR 11.0m YTD 03/2022

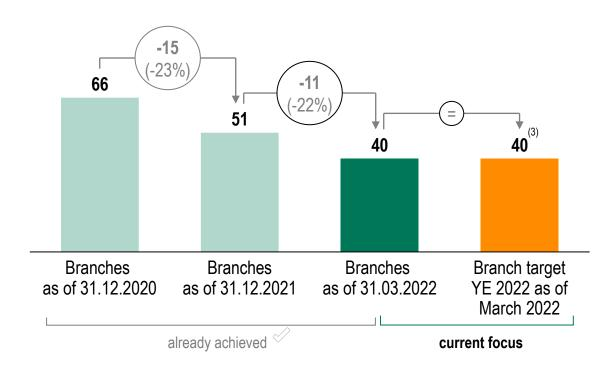
Reduction path is in line with our planning



Planned reduction of FTE [negotiated and associated expenses fully booked in 2021]



Reduction of Branch network accomplished (2)



FTE target as of 31.12.2022 depends on the implementation of our restructuring strategy and is subject to change

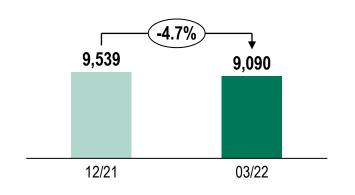
Figures without our national centres

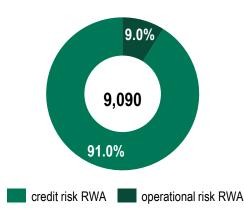
Branch target as of 31.12.2022 depends on the implementation of our restructuring strategy and is subject to change

Stable capital ratios achieved despite strong business growth

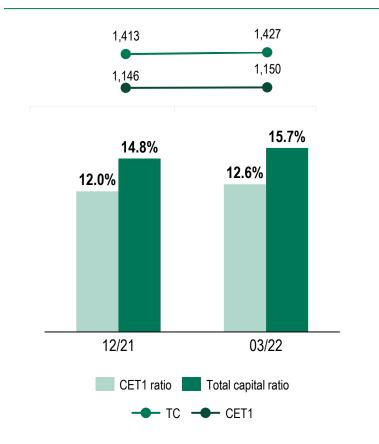


RWA (EURm)





Regulatory capital (EURm)



Comments

- OLB's risk-weighted assets (RWA) decreased from EUR 9.5 billion at the end of last year to EUR 9.1 billion at the end of the first quarter 2022, mainly caused by the introduction of F-IRBA in the Corporates & Diversified Lending segment.
- Common equity tier 1 (CET1) capital ratio increased to 12.6%
- Based on OLB's strong financial results, the management team of OLB expects to sustain its solid CET1 ratio of at least 12.25%, maintaining a solid buffer to our latest SREP regulatory requirement.

IFRS Projection – Key performance indicators & data Q1/2022



P&L (EURm)	Q1 / 2022
Net interest income	99.6
Net commission income	30.5
Net operating trading income / other income	3.0
Operating income	133.2
Operating expenses	-59.3
Regulatory charges	-11.0
Risk provisions of credit business	-6.4
Net operating result	56.5
Net income / loss from financial assets	2.9
Profit before tax	59.4
Income tax	-19.0
Profit after tax	40.4

KPI (EURm)	31.03.2022	31.12.2021	Δ
RoE after taxes	13.1%	9.2%	3.9 ppt
CIR (excl. Regulatory Charges) ¹⁾	44.5%	55.4%	-10.9 ppt
CET1 ratio	12.6%	12.0%	0.6 ppt
Loan volume	17,146	16,946	1.2%
RWA	9,090	9,539	-4.7%
Cost of Risk (CoR) ²⁾	0.15%	0.11%	0.04 ppt

Regulatory charges of EUR 14.6m in 2021 and EUR 11.0m YTD 03/2022

LLP / Ø Loan Volume

Local GAAP (HGB) – Key performance indicators & data Q1/2022



P&L (EURm)	Q1 / 2022
Net interest income	97.7
Net commission income	28.7
Net trading (+) income (-) expense	0.0
Operating income	126.4
General administrative expenses	-69.3
Other operating (+) income and (-) expenses	1.4
Risk provisions of credit business	-25.4
Result of bonds (liquidity reserve)	-5.8
Operating result	27.3
Other and extraordinary result	-0.7
Profit before tax	26.6
Income and other taxes	-16.2
Net profit	10.4

KPI (EURm)	31.03.2022	31.12.2021	Δ
RoE after taxes	3.4%	7.3%	-3.9 ppt
CIR (excl. Regulatory Charges) ¹⁾	46.1%	59.5%	-13.4 ppt
CET1 ratio	12.6%	12.0%	0.6ppt
Loan volume	17,146	16,946	1.2%
RWA	9,090	9,539	-4.7%
Cost of Risk (CoR) excl. one-off BFA7 ²⁾³⁾	0.08%	0.10%	-0.02 ppt
Cost of Risk (CoR) ²⁾	0.20%	0.10%	0.10 ppt

Reconciliation of local GAAP and IFRS results

- Under local GAAP (HGB), OLB is required to calculate loan loss provisions in accordance with new HBG ruling (BFA7); OLB decided to apply the IFRS-LLP calculation methodology under HGB. BFA7 therefore requires a one-off level adjustment in the amount of EUR 22.2 million to a total stock of HGB LLP of EUR 179.5 million (equaling the LLP stock under IFRS).
- Hence, the difference in Q1 LLP under HGB and IFRS is primarily influenced by this one-off adjustment requirement according to BFA7
- Under IFRS, OLB still has a EUR 17.3 million macro adjustment buffer (originally built for Corona-Pandemic) which now has been rededicated to cover for potential macro risks arising from the Russia/Ukraine situation and ripple-on effects

Regulatory charges of EUR 14.6m in 2021 and EUR 11.0m YTD 03/2022

⁽²⁾ LLP / Ø Loan Volume

⁽³⁾ One-off BFA7: EUR 22.2 million in Q1/2022

Disclaimer

Disclaimer



This information does not contain any offer to acquire or subscribe the securities mentioned therein, nor should it be construed as an invitation to do so. The opinions expressed herein reflect our current assessment, which is subject to change even without prior notification. This information cannot be regarded as a substitute for individual advice tailored to the investor's respective situation and investment objectives.

Likewise, this presentation does not, either in whole or in part, constitute a sales prospectus or any other stock exchange prospectus. The information contained in this presentation therefore merely provides an overview and should not form the basis of an investor's potential decision to purchase or sell the securities.

The information and assessments (collectively referred to as "information") are intended solely for clients with their registered office in the Federal Republic of Germany. In particular, this information is not addressed to US citizens or US residents and US persons or Australian, Canadian, British or Japanese citizens or residents and must not be distributed to such persons or introduced into or disseminated in such countries. This document including the information contained therein may be used abroad only in accordance with the relevant applicable law. Any persons receiving this information shall be obliged to familiarise themselves with and observe the legal provisions applicable in their respective country.

This document has been prepared and published by Oldenburgische Landesbank AG, Oldenburg. The information has been carefully researched and is based on sources deemed to be reliable by Oldenburgische Landesbank AG. However, the information may no longer be up-to-date and may be obsolete by the time you receive this document. Furthermore, it cannot be ensured that the information is correct and complete. Oldenburgische Landesbank AG therefore assumes no liability for the contents of the information.

In addition, this presentation in connection with Oldenburgische Landesbank AG contains various forward-looking statements and information based on the management's beliefs and on assumptions and information currently available to the management. Considering the known and unknown risks associated with the business of Oldenburgische Landesbank AG as well as uncertainties and other factors, the future results, performances and outcomes may differ from those deduced from such forward-looking or historical statements. The forward-looking statements speak only as of the date of this presentation. Oldenburgische Landesbank AG expressly disclaims any obligation or undertaking to release any updates or revisions to any forward-looking statements to reflect any change in its expectations with regard thereto or any changes in events, conditions or circumstances on which any forward-looking statements are based. Any persons receiving this document should not give undue influence to such historical statements and should not rely on such forward-looking statements.

Certain financial information in this presentation, such as Cost income ratio, Profit after tax and ROE after tax is based on the preliminary application of IFRS using various assumptions and projections as well as management estimates of potential restructuring costs and other items. Oldenburgische Landesbank AG is in the process of compiling IFRS financial statements which will be audited by the Company's auditors. Such audited figures may materially differ from the preliminary IFRS figures shown in this presentation.

This document also contains certain financial measures that are not recognized under German GAAP ("HGB"). These non-GAAP measures are presented because Oldenburgische Landesbank AG believes that they and similar measures are widely used in the markets in which it operates as a means of evaluating its operating performance and financing structure. They may not be comparable to other similarly titled measures of other companies and are not measurements under HGB or other generally accepted accounting principles.

