OFI RS Euro Convertible Bond Defensive GI



Monthly Factsheet - Convertible Bonds - june 2018

OFI RS Euro Convertible Bond Defensive is a Eurozone convertible bond fund. Its prudent investment approach makes it a suitable alternative to a traditional long-only fixed income fund. Equity exposure ranges between 10 and 30% in order to profit from market upswings while cushioning losses in case of a market downturn. The fund has no currency risk for a euro-denominated investor.

Key figures as of 29/06/2018

NAV of the part GI (EUR):	99,98
Net Assets of the part GI (EUR):	99,98
Total Net Assets (EUR M):	93,42
Delta:	28%
Modified duration:	1,70
Current yield:	0,65%
Number of holdings:	53

Characteristics

ISIN Code:	FR001327510
Ticker:	OCBEIGI FP Equit
AMF Classification:	Diversifie
Europerformance Classification:	Euro Zone Convertible bond
Management Company:	OFI Asset Managemen
Benchmark (1):	Thomson Reuters Eurozone Focus Hedge Convertibles Bond Inde
Main Risks:	Capital and performance Market : equity, fixed income and cred
Fund Manager:	Olivier Rave
Legal Form:	French FCP (Mutual Fund, UCITS IV
Distribution Policy:	Capitalisatio
Currency:	EUI
Inception date:	28/08/201
Recommended investment horizon:	Over 2 year
Valuation:	Dail
Subscription cut-off:	D at 12
Redemption cut-off:	D at 12
Settlement:	D+
Subscription fees Max/Real:	2%/Non
Redemption fees Max/Real:	0%/Non
Outperformance fees:	Non
Ongoing charge:	0,45%
Custodian:	CACEI
Administrative agent:	CACEIS FUND ADMINISTRATION





Return & Volatility										
	Since incept	ion (cum.)	2 Years (cum.)		1 Year		YTD		6 Months	3 Months
	Return	Volat.	Return	Volat.	Return	Volat.	Return	Volat.	Return	Return
OFI RS EURO CONVERTIBLE BOND DEFENSIVE GI	-0,02%	3,67%	-	-	-	-	-0,37%	3,75%	-0,37%	-0,26%
Benchmark (1)	0,77%	4,95%	-	-	-	-	-2,03%	5,64%	-2,03%	0,17%
·									Source: E	uroperformance

	Monthly returns												
Jan.	Feb.	Mar.	Apr.	Мау	Jun.	Jul.	Aug.	Sep.	Oct.	Nov.	Dec.	Year	Benchmar
							0.15%*	0,72%	0,59%	-0,35%	-0,75%	0,35%	2,85%
1,08%	-0,23%	-0,95%	0,96%	-0,69%	-0,52%							-0,37%	-2,03%
								0.15%*	0.15%* 0,72%	0.15%* 0,72% 0,59%	0.15%* 0,72% 0,59% - <mark>0,35</mark> %	0.15%* 0,72% 0,59% - <mark>0,35% -0,75</mark> %	0.15%* 0,72% 0,59% <mark>-0,35% -0,75%</mark> 0,35%

(1) Benchmark: Exane Eurozone Convertible Bond Index then Thomson Reuters Eurozone Focus Hedged Convertibles Bond Index since 01/02/2018

This is a non-contractual document provided for information only. This document is intended solely for unitholders or shareholders in the Fund. The information contained in this document is of no contractual value. Only the Fund's full prospectus and latest financial statements shall be deemed legally binding. Past performance is no guarantee of future performance and is not constant over time. Stated performance includes all fees with the exception of subscription and redemption fees. Investors in this fund are exposed to risks associated with changes in the value of units or shares in the Fund arising from market fluctuations. As such, the value of an investment may rise or fall, and investors may consequently lose some or all of their initial investment. This document is provided for information purposes only and is not intended to be either legally binding or contractual in nature. The investor acknowledges having received a copy of the prospectus filed with the AMF prior to investing. In spile of the care taken in preparing this document, the management company cannot guarantee that the information it contains is accurate, complete and up to date. The company may not be held liable for any losses incurred by investors who base their investment decisions solely on this document. The information in this document may not be reproduced in full or in part without the prior consent of its author. All requests for further information about the Fund should be directed to OFI Asset Management, 22 rue Vernier, 75017 Paris, France.

CONTACT · Sales Department · 01 40 68 17 17 · contact@ofi-am.fr



OFI Asset Management • A portfolio management company authorised by the AMF under number GP 92-12 • Intracommunity VAT no.: FR 51384940342 • Public Limited company (société anonyme) with capital of €42,000,000 • Principal activity (APE) code 6630Z 22 rue Vernier 75017 Paris • Tel.: + 33 (0)1 40 68 17 17 • Fax: + 33 (0)1 40 68 17 18 • www.ofi-am.fr



OFI RS Euro Convertible Bond Defensive GI



Monthly Factsheet - Convertible Bonds - june 2018

TOP 10 Holdings

Name	Weight
DASSAULT AVIATION/AIRBUS 0 2021_06	4,05%
COVESTRO/BAYER 0.050 2020_06	3,77%
EVONIK IND/RAG-STIFTUNG 0 2023_03	3,57%
SAFRAN 0 2020_12	3,49%
KERING/ARCHER OBLIGATIONS 0 2023_03	3,26%
INGENICO 0 2022_06	3,17%
NEXITY 0.125 2023_01	3,02%
MTU AERO ENGINES HLDG 0.125 2023_05	2,90%
NEOPOST 3.375 PERP-CALL 2022	2,80%
INDRA SISTEMAS 1.250 2023_10	2,67%
TOTAL	32,70%
	0

Solvency	v Capita	I Requirement	



Source: OFI AM *Qu

The aggregate SCR represents the total of all underlying risks. It does not take into account the effects of diversification.

The SCR Market represents the capital requirement taking into account the various risk factors (see correlation matrix arising under regulation n°2015/35).

Main movements of the month

Buy / Increa	se		Sell / Decrease	
Name	Weight M-1	Weight M	Name Wei	ght M-1 Weigh
NEXITY 0.125 2023_01	2,43%	3,03%	GALP ENERG/AMORIM ENERGIA 3.375 2018_06 1	,22% Sel
WERELDHAVE 1.000 2019_05	1,35%	1,84%	STEINHOF INT/STEINHOF FIN 4.000 2021_01 0	,96% Sel
VEOLIA ENVIRONNEMENT 0 2021_03	1,67%	2,11%	IBERDROLA/ACS ACTIVI FIN 2.625 2018_10 2	2,05% 1,17
TELEFONICA 0 2021_03	2,28%	2,63%		
DEUTSCHE WOHNEN 0.600 2026_01	1,76%	2,04%		
KPN/AMERICA MOVIL 0 2020_05	1,32%	1,58%		
		Source: OFI AM		Source: O

Statistical indicators (compared to the benchmark on a 1 year rolling basis)

Bêta	Alpha	Tracking Error	Sharpe Ratio (2)	Information Ratio	Frequency of profit	Worst draw down
-	-	-	-	-	-	-
						Source: Europerformance

(2) Risk free rate: compounded EONIA

This is a non-contractual document provided for information only. This document is intended solely for unitholders or shareholders in the Fund. The information contained in this document is of no contractual value. Only the Fund's full prospectus and latest financial statements shall be deemed legally binding. Past performance is no guarantee of future performance and is not constant over time. Stated performance includes all fees with the exception of subscription and redemption fees. Investors in this fund are exposed to risks associated with changes in the value of units or shares in the Fund arising from market fluctuations. As such, the value of an investment may rise or fall, and investors may consequently lose some or all of their initial investment. This document is provided for information purposes only and is not intended to be either legally binding or contractual in nature. The investor acknowledges having received a copy of the prospectus filed with the AMF prior to investing. In spite of the care taken in preparing this document, the management company cannot guarantee that the information it contains is accurate, complete and up to date. The company may not be held liable for any losses incurred by investors who base their investment decisions solely on this document. The information in this document may not be reproduced in full or the prior consent of its author. All requests for further information about the Fund should be directed to OFI Asset Management, 22 rue Vernier, 75017 Paris, France.

CONTACT · Sales Department · 01 40 68 17 17 · contact@ofi-am.fr



OFI Asset Management • A portfolio management company authorised by the AMF under number GP 92-12 • Intracommunity VAT no.: FR 51384940342 • Public Limited company (société anonyme) with capital of €42,000,000 • Principal activity (APE) code 6630Z 22 rue Vernier 75017 Paris • Tel.: + 33 (0)1 40 68 17 17 • Fax: + 33 (0)1 40 68 17 18 • www.ofi-am.fr



Asset management strategy

Performance saw two distinct phases in June: the index rebounded at the beginning of the month as markets began to forget about the Italian political crisis, only to suffer the effect of hardening discussions between the US and China: The White House has announced its intention to levy tariffs on 200 billion USD of additional Chinese imports at a rate of 10%, potentially totalling up to 450 billion USD in Chinese imports that would be taxed. This is almost all goods imported from China by the US last year (505 billion USD).

In response to US tariffs imposed since 1 June on European exports of steel and aluminium, Europe has in turn responded by levying a 25% tariff on dozens of US industrial and agricultural products (corn, rice, peanut butter, jeans, Harley-Davidson motorcycles, bourbon...) imported to Europe. This countermeasure covers 2,8 billion EUR of US imports – less than the 6,4 billion EUR in European steel and aluminium exported to America.

As for central banks, after more than 3 years, the ECB anticipates it will end its asset purchase program by the end of the year and plans to buy 15 billion EUR per month from September, against 30 billion EUR today. The Fed has raised its rates for the seventh time since the end of 2015. It intends to accelerate the pace of normalisation in the coming months: two new increases in 2018 and three in 2019.

In the end, the Eurostoxx 50 fell 0,3%, while the S&P 500 in the US rose 0,5% with long rates stable at 2,86%. German 10-year rates returned to 0,30% (-4 bps). Credit spreads continue to grow: +5 bps for the Main to 74 bps and +16 bps for the Cross-Over 5Y to 322 bps. In this context, the Thomson Reuters Eurozone Focus Hedged Index dropped 0,35%, and **OFI RS Euro Convertible Bond Defensive** fell by 0,52%.

The European primary market remains calm this month in connection with the return of volatility on the equity markets: 1,3 billion EUR in issues to be split between Swiss Re/ELM 3,25% 2024 (500 million USD - Switzerland - Insurance), Safran 0% 2023 (700 million EUR - France - Services and Industrial Goods) which opportunistically returns to the market, and SOITEC 0% 2023 (175 million EUR - France - Technology).

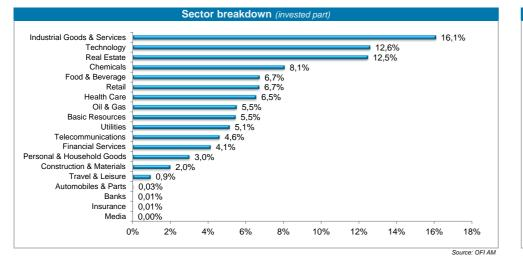
There are still some negative contributions, from Deutsche Post (-26 bps, -14%), still shunned following the publication of its disappointing Q1, Salzgitter (-16 bps, -5,5%) and Rémy Cointreau (-16 bps, -5,6%) despite a 7% increase in revenue and an operating margin of 21%. On the growth side, there is GN Store (+16 bps, + 6,8%), riding on an expected 15% increase (up from 9%) in sales for 2018, Ence Energia (+15 bps, +7%) whose rating was raised by Moody's from Ba3 to Ba2 with a stable outlook, Nexity (+15 bps, + 6,1%) and also ACS in Iberdrola (+12 bps, + 8,5%). As for transactions, we have the redemption of Amorim in Galp for 1,2% of the assets, and we close the position in Steinhoff, finally sold for an average price corresponding to 80% of the nominal.

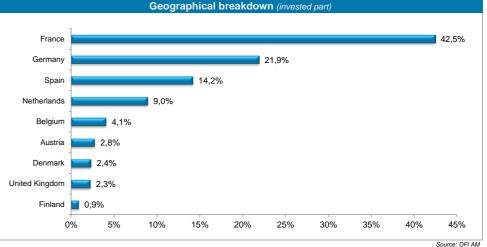
Olivier Ravey - Fund Manager(s)

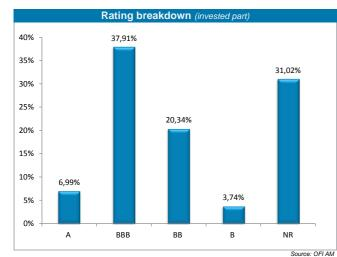
OFI RS Euro Convertible Bond Defensive GI

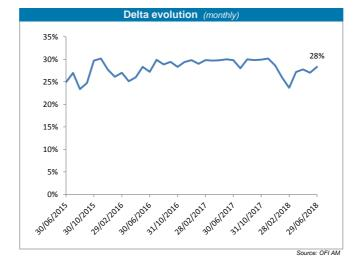


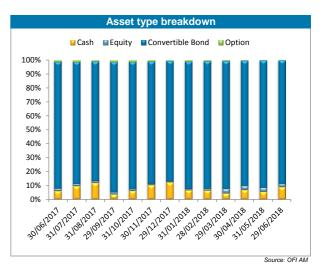
Monthly Factsheet - Convertible Bonds - june 2018











This is a non-contractual document provided for information only. This document is intended solely for unitholders or shareholders in the Fund. The information contained in this document is of no contractual value. Only the Fund's full prospectus and latest financial statements shall be deemed legally binding. Past performance is no guarantee of future performance and is not constant over time. Stated performance includes all fees with the exception of subscription and redemption fees. Investors in this fund are exposed to risks associated with changes in the value of units or shares in the Fund arising from market fluctuations. As such, the value of an investment may rise or fall, and investors may consequently lose some or all of their initial investment. This document is provided for information purposes only and is not intended to be either legally binding or contractual in nature. The investor acknowledges having received a copy of the prospectus filed with the AMF prior to investing. In spite of the care taken in preparing this document, the management company cannot guarantee that the information it contains is accurate, complete and up to date. The company may not be held liable for any losses incurred by investors who base their investor decisions solely on this document. The information in this document may not be reproduced in full or the prior consent of its author. All requests for further information about the Fund should be directed to OFI Asset Management, 22 rue Vermier, 75017 Paris, France.

CONTACT · Sales Department · 01 40 68 17 17 · contact@ofi-am.fr



OFI Asset Management • A portfolio management company authorised by the AMF under number GP 92-12 • Intracommunity VAT no.: FR 51384940342 • Public Limited company (société anonyme) with capital of €42,000,000 • Principal activity (APE) code 6630Z 22 rue Vernier 75017 Paris • Tel.: + 33 (0)1 40 68 17 17 • Fax: + 33 (0)1 40 68 17 18 • www.ofi-am.fr

